

Data Sheet

Radio controlled, programmable radiator thermostat RA PLUS-w

Application



RA-PLUS-w is a radio controlled radiator thermostat that enables users to lower the individual room temperature by approx. 3° C during selected periods of the 24 hours of a day, thereby reducing heat consumption without any detrimental effects on comfort.

The thermostat communicates with Z-wave compatible home controls and it is easily integrated in commercial radio systems.

The electronics module can be removed, in which case the thermostat functions as a normal proportional regulator with a narrow P-band. The thermostat has integral frost protection.

This thermostat is available with direct connection for all new and older Danfoss radiator valves and for valves with M30 x 1.5 connection.

The colour is RAL 9010 (white)

Z-Wave[™] is a wireless RF-based communications technology designed for residential and light commercial control and status reading applications such as meter reading, lighting and appliance control, HVAC, access control, intruder and fire detection, etc. Z-Wave transforms any standalone device into an intelligent networked device that can be controlled and monitored wirelessly.

Ordering and technical data

Туре	Valve connection	Temperature range*	Code no.
RA PLUS-w	Danfoss RA 2000	8-28 °C	013G2755
RA/V PLUS-w	Danfoss RAV	8-28 °C	013G2785
RA/VL PLUS-w	Danfoss RAVL	8-28 °C	013G2795
RA-K PLUS-w	M30 x 1.5 connection	8-28 °C	013G2735
·		·	

* At Xp = 2 K. (Temperature at which the valve shuts off)

Accessories

Product	Code no.
Anti theft protection clips, 20 pcs.	013G5245
Special tool to stop the anti-theft protection	013G1231

Danfos

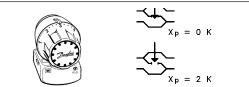
Data sheet

Programmable radiator thermostat RA PLUS-w

Technical data of the electronics module

	<10mW/approx 20 m in buildings
Transmission power/range	<10mW/approx. 30 m in buildings
Programmes	Max. 4 daily heat periods
Communication/frequency	Wireless Z-wave / 868.42 MHz
Power supply	2 x type MN1500/LR6/AA batteries, not rechargeble
Buttons	Comfort/set back switch
Control light	Flashes when batteries are low
Specific device class	Set back sceduled thermostat
Battery life time	Approx. 3 years
Surrounding temperature	0 to 45° C
Transport temperature	-20 to 60° C
Protection class	IP40
Weight, thermostat and box	320 g
Approvals	EMC, CE, CEN

Temperature setting





The required room temperature can be obtained by turning the handle of the thermostat unit.

The room temperatures that correspond to the setting figures on the units can be seen from the temperature scales. Indications are for guidance only, since the room temperatures obtained are often affected by such factors as the conditions of unit integration. The temperature scales are stated according to

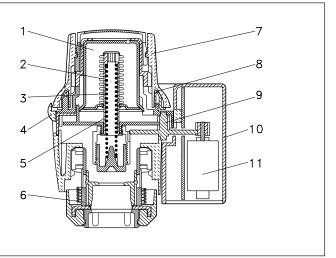
European standards at Xp = 0 and $Xp = 2^{\circ}$ C.

 $Xp = 0^{\circ} C$ is the room temperature at which the valve shuts off, while $Xp = 2^{\circ} C$ shows the room temperature in the case of a proportional band of $2^{\circ} C$.

The effective, obtainable room temperature and lowering temperature depend on such factors as the heat installation, the room and the duration of the temperature lowering period. The electronic module in RA-PLUS-w sets back temperature settings by approx. 3°C.

Construction

- 1. Sensor medium
- 2. Bellows
- 3. Protective spring
- 4. Setting mark
- 5. Spindle
- 6. Base
- 7. Setting lever
- 8. Limiter
- 9. Cogwheel
- 10. Electronic module
- 11. Motor





Data sheet

Mounting		9 111
	curry Control of the second	
	RA	RA/V und RA/VL RA-K
	RA PLUS-w with snap-on coupling is easy to mount and it requires no use of tools. The unit is fitted to the valve by applying a gentle pressure. When the unit is in place, the snap-on mechanism is activated and the unit has been correctly mounted. The snap-on mechanism has been tightened at the works, ready for mounting. If mounting and dismounting are carried out again, the mecha- nism must be tightened manually by turning the tightening ring.	RA/V and RA/VL PLUS-w have a tightening clamp that is fitted round the valve neck. RA-K PLUS-w is mounted with an open-end spanner. The thermostat should always be placed where the air can circulate freely around it.
Radio communication	Z-Wave is a technology that allows users to create a wireless, two-way mesh network. This network allows complete control of a large number of compatible devices throughout the home/build- ing from a single remote control, wall panel, PC or even internet interface. Its ability to operate as a mesh network is one of Z-Wave's greatest advantages. Rather than de- pending solely on line-of-sight communications like other technologies, Z-Wave is able to get around obstacles by routing commands through other devices in the network when required.	
Adjusting Temperature Control Range	Using a small screwdriver it is possible to adjust the setting range of the thermostat. For example with 4 as the highest possible tem- perature selection: 1. Turn the handle to max. position 2. Keep the limiter tab to the right of the scale pointer pressed down with a small screwdriver. 3. Turn the handleround to 4 and release the tab. or with 2 as the lowest possible temperature selection: 1. Turn the handle to min. position. 2. Keep the limiter tab to the left of the scale pointer pressed down with a small screwdriver. 3. Turn the handle to 2 and release the tab.	



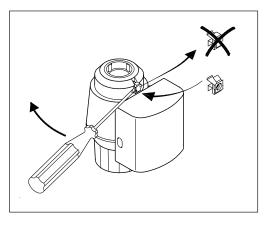
Data sheet

Programmable radiator thermostat RA PLUS-w

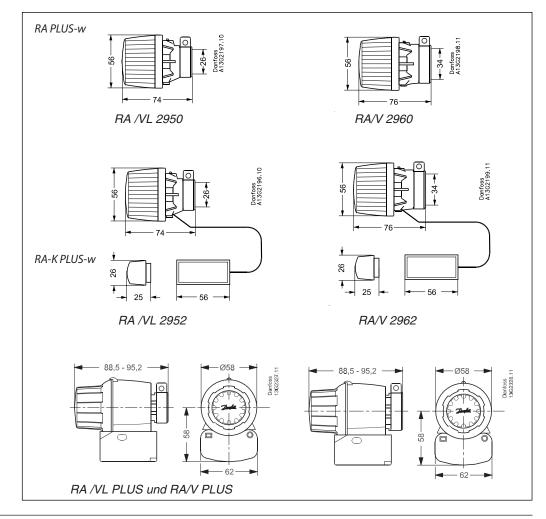
Anti-theft protection RA-PLUS with snap-on coupling can be protected against unintended dismounting. An anti-theft protection unit is placed in the lock ring instead of the cover plate. The anti-theft protection is activated when the unit has been mounted.

The protection can only be stopped using Danfoss' special tools.

Product	Code no.
Burglar protection unit	013G5245
Special tool	013G1231



Dimensions



Danfoss can accept no responsibility for possible errors in catalogues, brochures and other printed material. Danfoss reserves the right to alter its products without notice. This also applies to products already on order provided that such alterations can be made without subsequential changes being necessary in specifications already agreed. All trademarks in this material are property of the respective companies. Danfoss and the Danfoss logotype are trademarks of Danfoss A/S. All rights reserved.



Danfoss A/S Hårupvænget 11 DK-8600 Silkeborg 0045 74888000 www.raplusw.com